

Technical Data Sheet

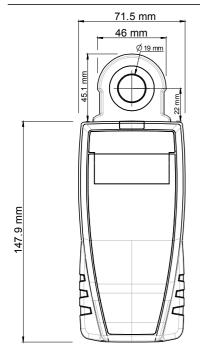
Pressure / Temperature / Humidity / Air Velocity / Airflow / Sound level


Luxmeter LX 50

KEY POINTS

- Easy to use
- **HOLD** function
- Built-in probe
- Auto shut-off: 20 minutes

FEATURES OF THE HOUSING





Material: ABS

Protection: IP54

Display: 1 line LCD 1 x 5 digits Size: 50 x 20 mm

Height of digits: Values: 9.2 mm Units: 4.7 mm

Weight: 200 g (with batteries)



TECHNICAL FEATURES

TEOTINIOAL I LATOTILO			
Parameters	Light		
Measuring units	lux, klux, fc		
Measuring range	From 0 to 10000 lux From 0 to 929 fc		
Accuracy*	±3% of reading or ±3 lux		
Resolution	From 0 to 999.9 lux : 0.1 lux / from 1000 to 10000 lux : 1 lux From 0 to 0.9999 klux : 0.0001 klux / from 1 to 10 klux : 0.001 klux From 0 to 99.99 fc : 0.01 fc / from 100 to 929 fc : 0.1 fc		
Measuring element	Silicon Photodiode		
Directional sensitivity (f2)¹	<6%		
Linearity (f3)¹	<3%		
Conditions of use (°C/%HR/m)	From 0 to +50 °C. In non-condensation condition. From 0 to 2000 m.		
Storage temperature	From -10 to +70 °C		
Power supply	4 batteries AAA LR03 type 1.5 V		
Autonomy	20 hours		
European directives	2004/108/EC EMC ; 2006/95/EC Low Tension ; 2011/65/EU RoHS II ; 2012/19/EU WEEE		

^{*}All the accuracies indicated in this technical datasheet were stated in laboratory conditions, and can be guaranteed for measurements carried out in the same conditions, or carried out with calibration compensation ¹ The f2 and f3 coefficient are defined according to the French NF C 42-710 standard.

-Tang - LX50 - 28/05/15 - RCS (24) Périgueux 349 282 095 Non-contractual document - We reserve the right to modify the characteristics of our products without prior notice

ORDER OF MAGNITUDE OF LUX ACCORDING TO APPLICATIONS

Environment	Lux	Environment	Lux
Outside with open air	500 to 25000	Factory : electronic assembling	1500 to 3000
Outside with direct sunlight	50000 to 100000	Hotel reception hall	200 to 500
Full moon night	1	Shop	750 to 1500
Overnight lit street	20 to 70	Hospital operating room	750 to 1500
Apartment well lit	200 to 400	Classroom	200 to 750

SUPPLIED WITH

Instruments are supplied with an adjustment certificate and a soft case.



ACCESSORIES

- Calibration certificate
- Soft case
- Magnetic protective housing



Only the accessories supplied with the device must be used.





MAINTENANCE

We carry out calibration, adjustment and maintenance of your instruments to guarantee a constant level of quality of your measurements. As part of Quality Assurance Standards, we recommend you to carry out a yearly checking.

GUARANTEE

Instruments have 1-year guarantee for any manufacturing defect (return to our After-Sales Service required for appraisal).

PRECAUTIONS FOR USE

Please always use the device in accordance with its intended use and within parameters described in the technical features in order not to compromise the protection ensured by the device.

USE OF THE INSTRUMENT

Take a measurement

Switch on the instrument by pressing on "On/Off/Hold".

The instrument displays its name "LX50", then the measured value.

Hold the measurement

During measurement:

- Press briefly on "On/Off/Hold" to hold measurement. "Hold" appears on the screen and temperature and light measurements are fixed.
- Press briefly on "Select" to move from one parameter to the other.
- Press again briefly on "On/Off/Hold" to exit the Hold function.


Change the light unit

- Press briefly on "Select" up to display the light.
- Pressing longer on "Select" to change the light unit.
- Press briefly on "Select" to select the unit: lux, klx, fc.
- Pressing longer on "Select" to return to the normal measuring mode.

How to change batteries

- Remove the front part at the back of the instrument.
- Replace used batteries by new batteries AAA LR03 1.5 V.
- Replace the front.

Auto shut-off: the instrument switches off if not used during 20 minutes.



Distributed by:



EXPORT DEPARTMENT

Tel: +33. 1. 60. 06. 69. 25 - Fax: +33. 1. 60. 06. 69. 29

e-mail: export@kimo.fr

